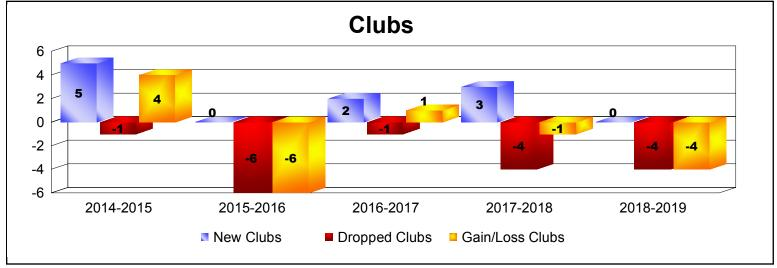
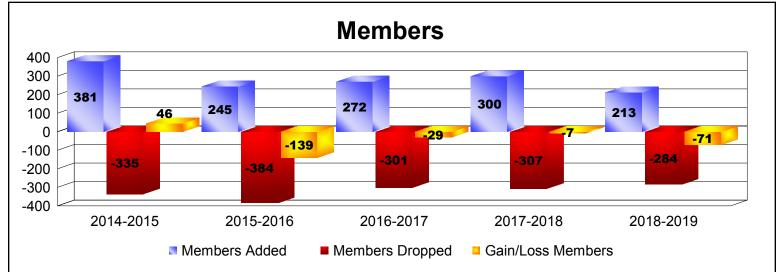
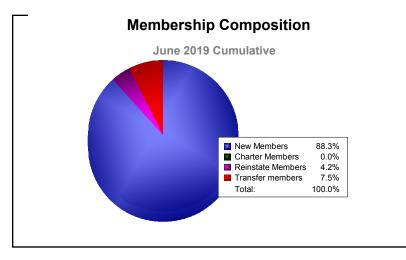
District 2 X3

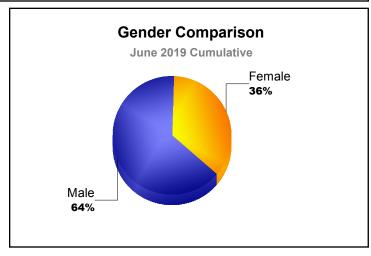
As of June 2019 Cumulative

Year	New Clubs	Dropped Clubs	Gain/ Loss Clubs	New Members	Charter Members	Reinstate Members	Transfer Members	Total Member Added	Total Members Dropped	Gain/ Loss Members
2014-2015	5	-1	4	229	126	12	14	381	-335	46
2015-2016	0	-6	-6	223	9	6	7	245	-384	-139
2016-2017	2	-1	1	206	50	10	6	272	-301	-29
2017-2018	3	-4	-1	199	87	5	9	300	-307	-7
2018-2019	0	-4	-4	188	0	9	16	213	-284	-71
Average	2	-3	-1	209	54	8	10	282	-322	-40









MBR0065 Page 1 of 1 10/3/2019 3:06:35PM